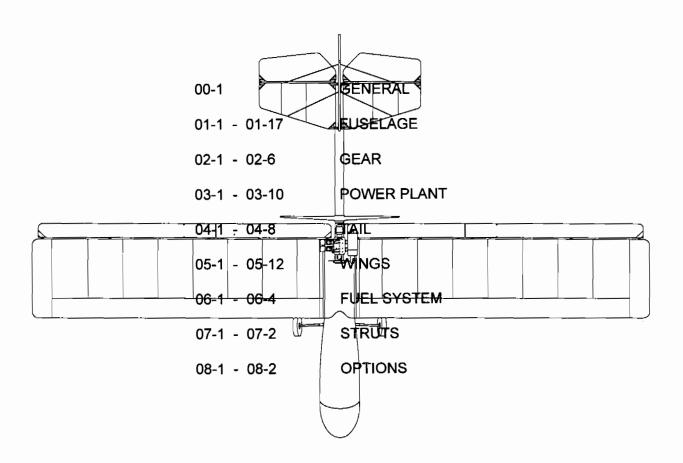
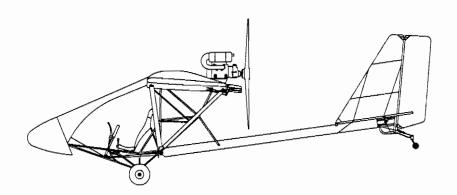
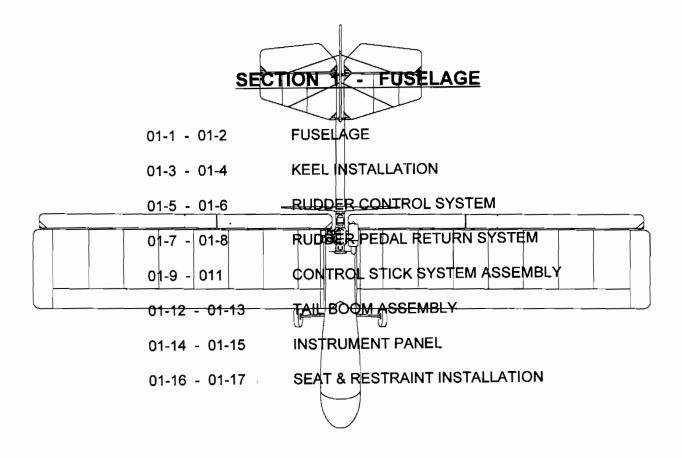


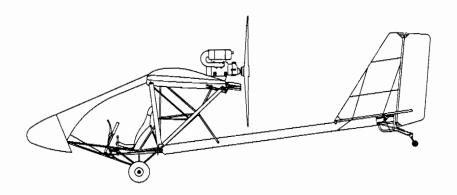
#### **PARTS MANUAL**

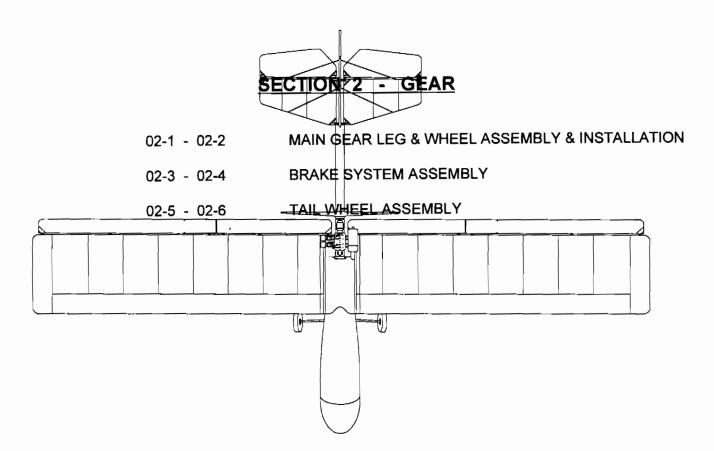


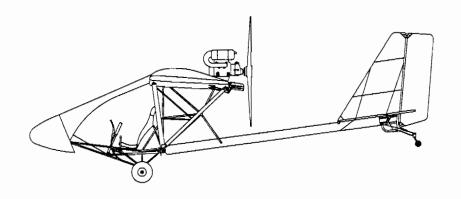


M03862

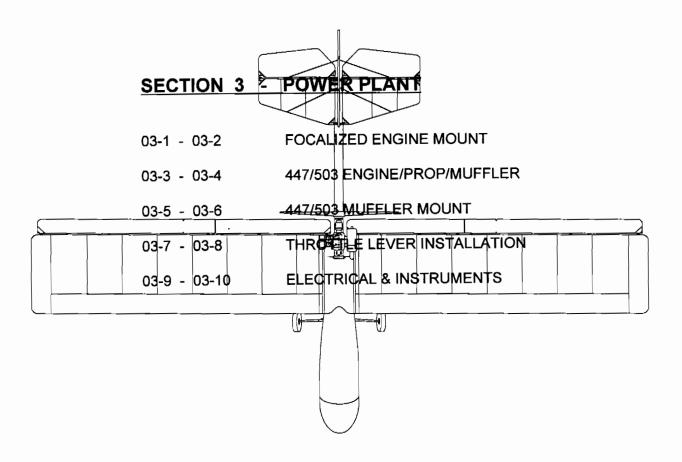


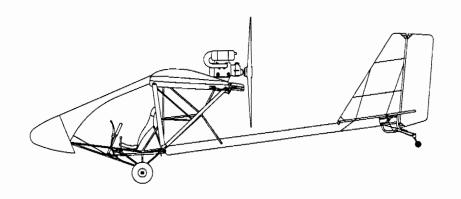


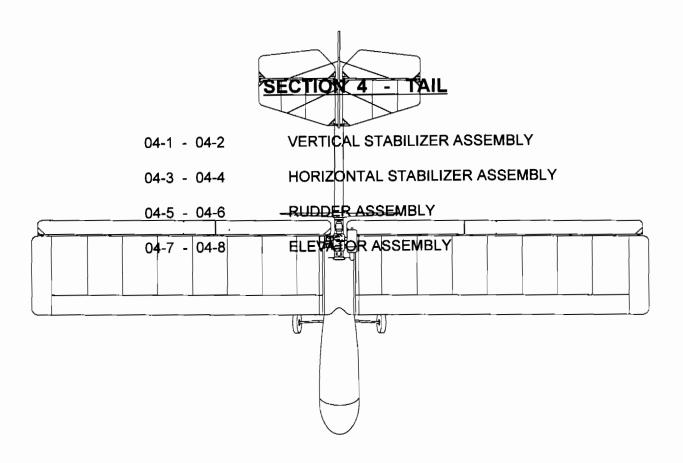


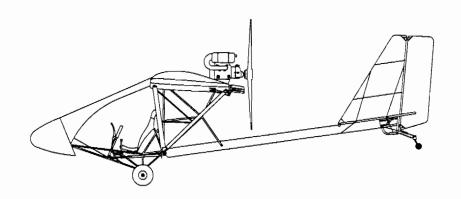


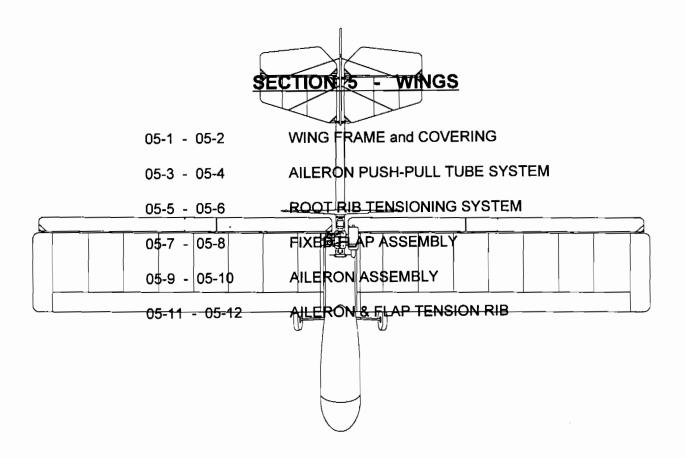
## RPP S-17 STINGER

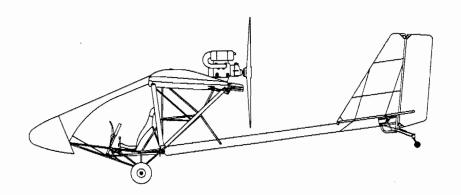


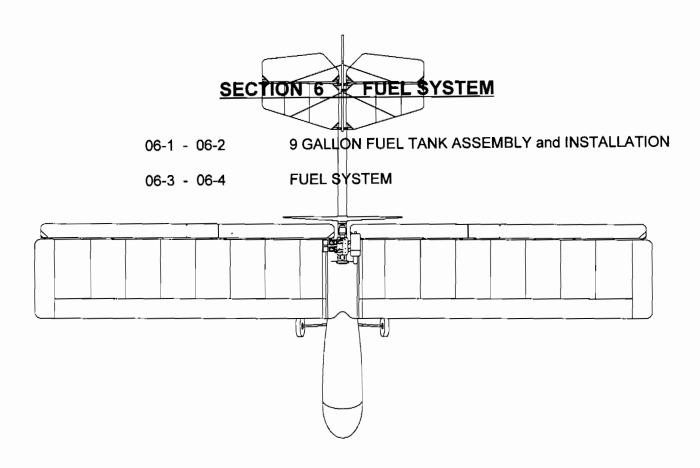


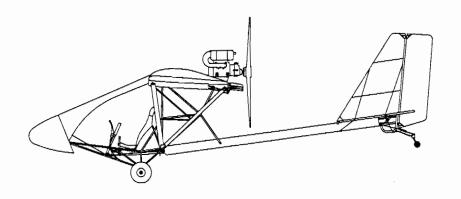


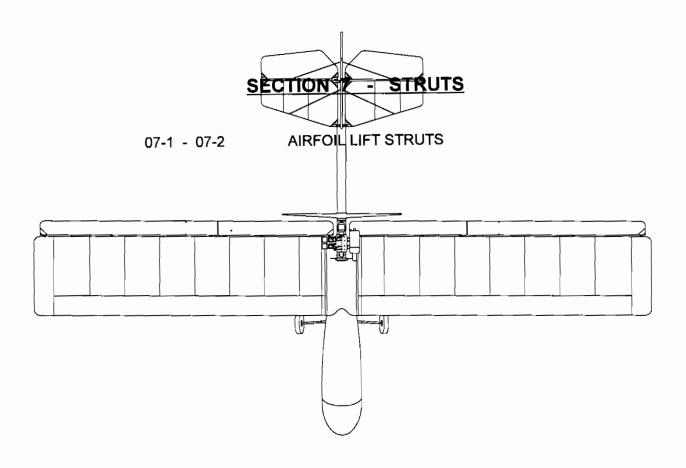


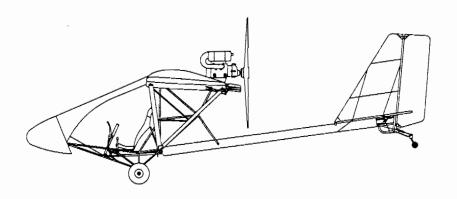












### **PARTS MANUAL**

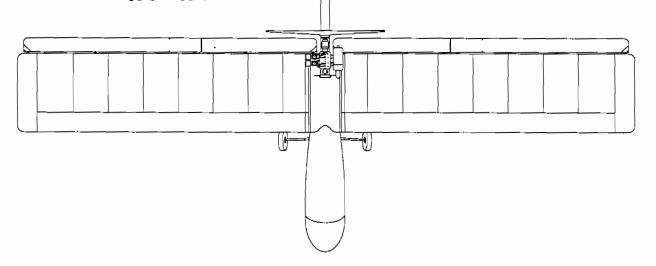


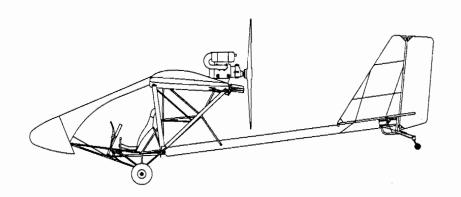
08-1 - 08-2

OPTIONAL FAIRING NOSE POD/WINDSHIELD ASSEMBLY

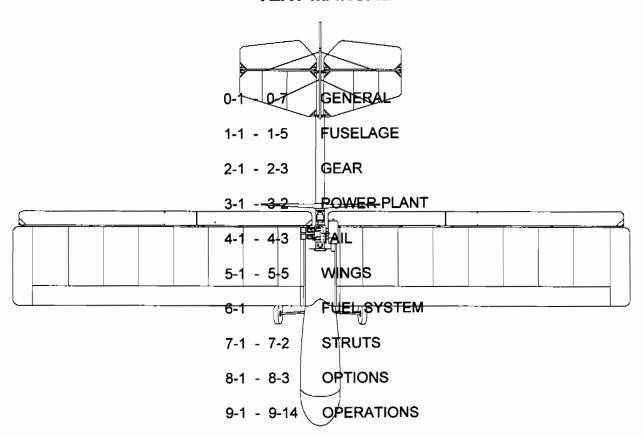
08-3 - 08-4

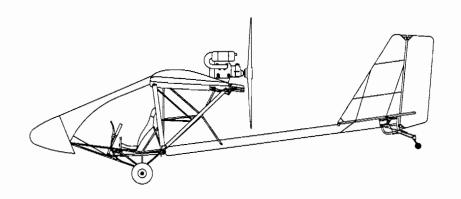
OPTIONAL ELEVATOR TRIM TAB



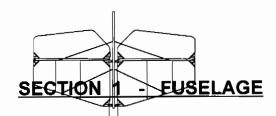


#### **TEXT MANUAL**





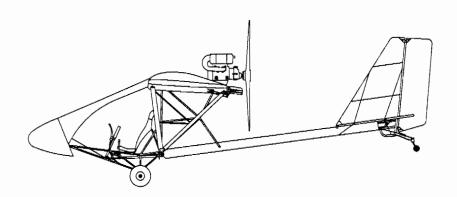
#### **TEXT MANUAL**



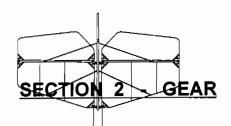
1-1 KEEL to FUSELAGE CAGE ASSEMBLY

1-1 - 1-2 RUDDER CONTROL SYSTEM ASSEMBLY and INSTALLATION

1,2	CONTROLS OF SYSTEM ASSEMBLY and INSTALLATION
1-3	TAIL BOOM ASSEMBLY and INSTALLATION
1-3	ELEVATOR YOKE and PUSH PULL TUBE INSTALLATION
1-3	AILERON CABLE INSTALLATION
1-4	INSTRUMENT PANEL INSTALLATION
1-4	SEAT and RESTRAINT INSTALLATION
1-4	CENTER COVER INSTALLATION
1 5	THROTTI E I EVER INSTALLATION



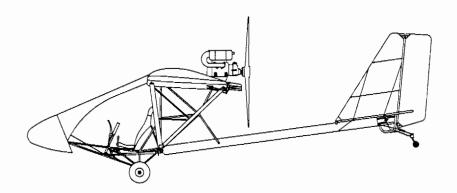
### **TEXT MANUAL**



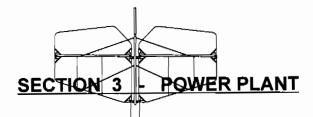
2-1 GEAR LEG INSTALLATION

2-1 BRAKE ASSEMBLY

<del></del>	2 1 - 2 2	WHEEL ASSEMBLY and INSTALLATION
	2-2	BRAKE LEVER and CABLE INSTALLATION
	2-3	TAILWHEEL INSTALLATION

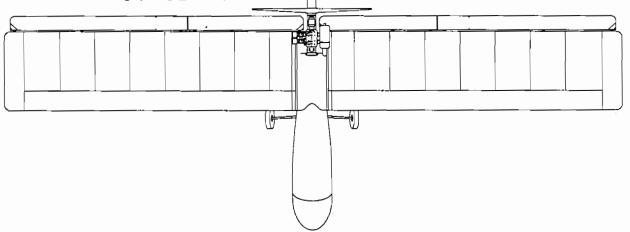


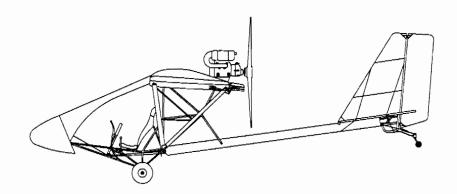
#### **TEXT MANUAL**



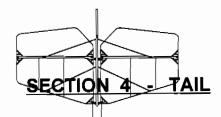
3-1 MUFFLER, ENGINE and PROPELLER INSTALLATION

3-1 - 3-2 CARBURETOR and THROTTLE CABLE INSTALLATION





#### **TEXT MANUAL**



4-1 VERTICAL STABILIZER FRAME ASSEMBLY

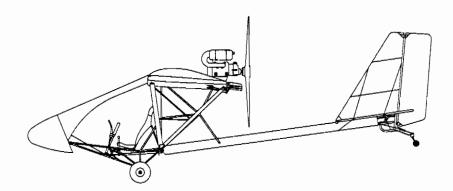
4-1 HORIZONTAL STABILIZER FRAME ASSEMBLY

41.43	RUDDER FRAME ASSEMBLY
4-2	ELEVATOR FRAME ASSEMBLY
4-2	SKINNING STABILIZERS

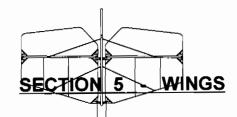
4-2 - 4-3 SKINNING RUDDER and ELEVATORS

4-3 STABILIZER INSTALLATION

4-3 RUDDER and ELEVATOR INSTALLATION



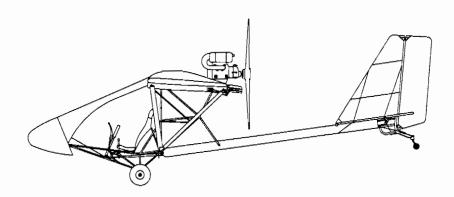
### **TEXT MANUAL**



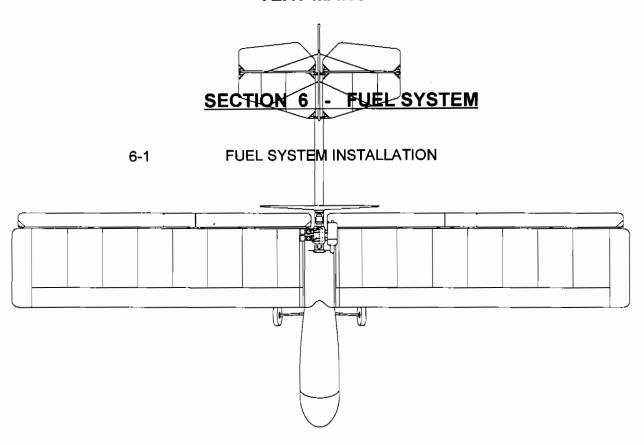
5-1 WING FRAME ASSEMBLY

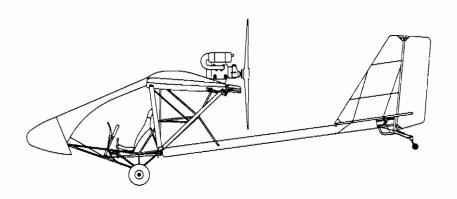
5-1 - 5-2 FUEL TANK ASSEMBLY

 <del></del>	
_ 5-2	FUEL TANK INSTALLATION
5-2	ROOT RIB INSTALLATION
5-2 - 5-3	FLAP and AILERON ASSEMBLY and SKINNING
5-3	BELL CRANK ASSEMBLY and INSTALLATION
5-3	AILERON PUSH-PULL TUBE ASSEMBLY and INSTALLATION
5-4	FLAP and AILERON INSTALLATION
5-4	AILERON and FLAP RIGGING
5-4 - 5-5	WING SKINNING

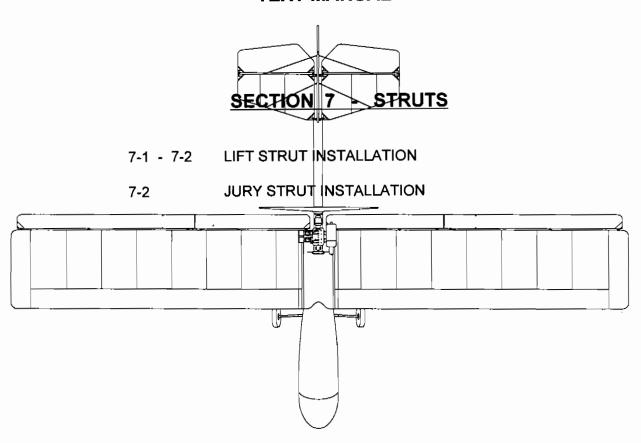


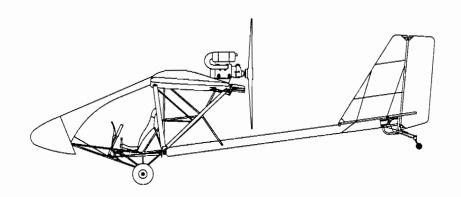
### **TEXT MANUAL**



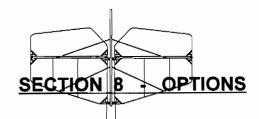


### **TEXT MANUAL**



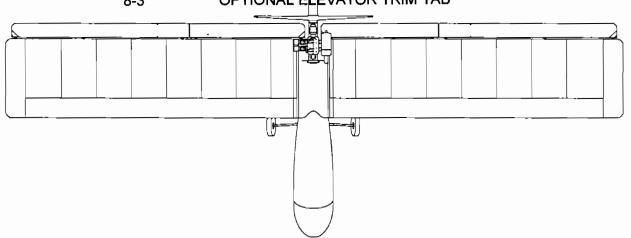


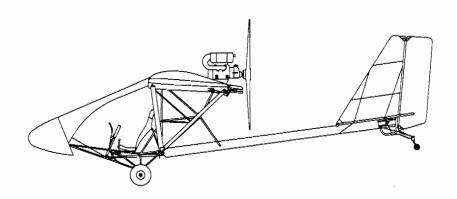
### **TEXT MANUAL**



8-1 - 8-2 OPTIONAL FAIRING NOSE POD/WINDSHIELD ASSEMBLY

8-3 OPTIONAL ELEVATOR TRIM TAB





#### **TEXT MANUAL**



9-1 - 9-3 CHECKING RIGGING and SYMMETRY

9-4 - 9-8 EAA GENERAL SAFETY CHECK LIST

 9-9	WEIGHT & BAR ANCE
9-10	FINAL INSPECTION
9-10	
9-10 - 9-11	CHECKING MAXIMUM STATIC RPM

9-11 PRE-FLIGHT CHECKLISTS and SAFETY

9-11 - 9-12 FLIGHT HANDLING CONSIDERATIONS

9-12 FLYING THE STINGER

9-13 FINE TUNING RIGGING

9-13 AIRFRAME MAINTENANCE

9-14 ENCLOSED TRAILERS

9-14 OPEN TRAILERS

9-14 CORROSION AND WASHING YOUR PLANE